lifts & slings







Viking M, L or XL Mobile Lift

by Liko Lifting Capacity 450 - 660 lbs

- Made of lightweight aluminum & easy to maneuver
- Can be used for transferring to the toilet, between bed & wheelchair and lifts from the floor
- Optional scale available

According to the National Institute of Health, nearly 71% of all caregivers who assist with patient transfers suffer from lower back pain. We have all been there. It only takes one instant and you become a statistic. While it is important to choose equipment that fits the person with the disability, it is equally important to find something that fits the caregiver as well.



Hoyer Advance-E Portable Patient Lift

by Joerns Lifting Capacity 340 lbs

- Lightweight and compact
- Increased patient leg clearance with the reverse-mounted actuator
- 6-point cradle offers maximum sling options



• Folds up easily without tools

F500P Full Body Power Patient Lift

by Span America Lifting Capacity 500 lbs



- Base is width adjustable and locks in place
- 6 Point spreader bar allows for multiple slings
- Controls on base if pendant is damaged or lost

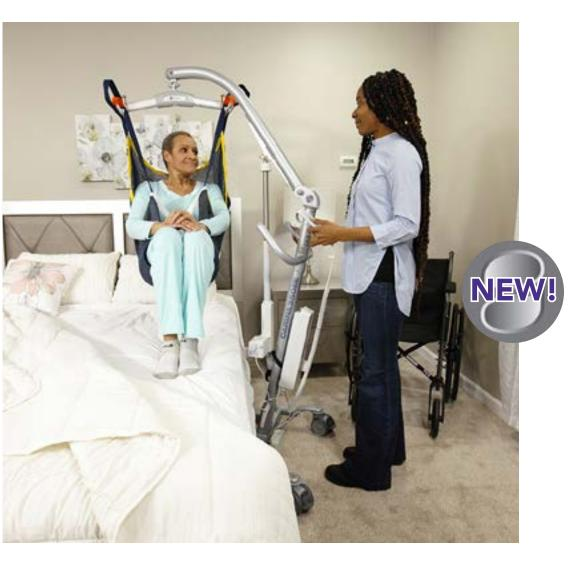




37

Carina350 Portable Lift with Electric Base

by Handicare Lifting Capacity 350 lbs

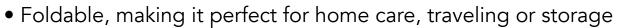


- Electrically adjust base width to fit chairs & commodes
- Manual & powered emergency lowering
- Folds easily without tools for ease of travel or storage



Smart 150 Portable Patient Lift

by Molift
Lifting Capacity 330 lbs



- Lightweight & small footprint for easy maneuverability
- Can facilitate lifts from the floor
- Optional Hard Travel Case or Soft Sided Travel Bag available





Lumex Patient Hydraulic Lift

by Graham Field Lifting Capacity 400 lbs

- Heavy-gauge steel construction
- Six-point spreader bar with 360 degree rotation
- Use with four or 2-point slings
- Base is manually adjusted



FreeSpan Straight Rail Lift System

by Liko Lifting Capacity 550 lbs

- No structural requirements
- Can be assembled & dissembled without tools
- Easily adjustable to four different height settings
- Eight different rail lengths available from 5' to 16'

Golvo 9000 Portable Patient Lift

by Liko Lifting Capacity 440 lbs



- Combined functionality of an overhead lift with portability of a mobile lift
- Offers vertical lifting, horizontal lifting, and lifting from the floor
- Parallel base-width adjustments
- Retractable armrests help reduce caregiver strain
- Low Base model has 2.4" base height



Sabina II Mobile Electric Portable Sit-To-Stand

by Liko Lifting Capacity 440 lbs

- Fully electric base & height adjustments
- Exchangeable sling bars accommodate a wide range of needs
- Removable foot & knee pads allows it to be used as a traditional lift
- Sit to Sit functionality available with optional Highback sling

Sara Flex Sit to Stand

by Arjohuntleigh Lifting Capacity 440 lbs

- Small and light design for easy maneuverability
- Smooth, natural movement from sitting to standing
- Low footplate provides a natural sit-to-stand movement
- Optional scale



"We really like the sling we got. It is a well made and the fabrics used are really durable. I feel safe each time we use this. I was very impressed on the quick reply on a holiday weekend about the shipping. Thank you for making this a positive experience."

C.B.



Reliant 450 Patient Lift

by Invacare Lifting Capacity 450 lbs

- Battery-powered
- Wide base for maximum stability
- Manual lowering feature



Mobile Raiser Pro

by Molift Lifting Capacity 375 lbs

• For users able to stand with minimal support

• Designed to help users regain strength

• Perfect manual sit to stand for small spaces



Spa Lift Elite

by Aquacreek
Lifting Capacity 300 lbs



Power EZ Pool or Boat Lift

by Aquacreek Lifting Capacity 400 lbs

- Lift is battery operated
- EZ is portable for storage or transport
- 360° manual rotation
- Clears walls up to 15" high




- Compatible with wall heights up to 68"
- 360° powered rotation

877.808.4540

• Includes pull out leg rest & flip up armrest

44

Classic Mobility Carrier





AL100 Universal Scooter Lift

by Harmar Lifting Capacity 350 lbs

- One-switch operation
- Accommodates scooter's wheel base up to 42"
- Swing-Away option is available
- Streamlined to provide the most rear window when folded



- For both scooters & powerchairs
- Small size & weight help to minimize interference with the vehicle's operation
- Quick & easy disassembly for convenient storage



ScootaTrailer

by Red Barn Enterprises Lifting Capacity 600 lbs

- Rubber coated ramp so device doesn't slip
- Ramp includes rear LED signal lights
- Rubber Bed liner
- Comes with a spare tire kit



46

slings



Liko Slings

- Original HighBack
- ComfortSling Plus
- SafetyVest Lift Aid
- SupportVest Lift Aid
- Padded LiftPants

- HygieneVest
- HygieneSling
- MasterVest
- RepoSheet
- Padded



Need Parts or a new Sling Bar? Replace your Battery or Charger? We've got you covered!

Adaptive Specialties' sling assortment will provide you with the right support for your everyday needs. From transferring, bathing, toileting, standing to gait training. We have the right slings for every shape and size.



EvoSling & Rgo Slings

oy Molift

- Hygiene
- Low Back
- Medium Back
- High Back

- Ambulating Vest
- Standup
- Padded
- Net or Polyester



and more slings from

- Hoyer
- Invacare
- Drive Medical
- Graham Field
- Handicare

- Prism
- ArjoHuntleigh
- Savaria
- Human Care
- Proactive Medical